## **International Students**

914,095 international students enrolled at U.S. higher education institutions and

were on Optional Practical Training (OPT) in the 2020/21 academic year.

### INTERNATIONAL STUDENTS, 1949/50-2020/21

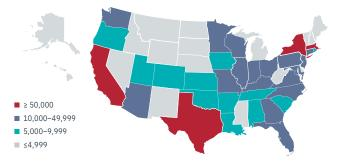


In 2020/21, the total number of international students **declined by 15%** from the prior academic year. This decrease was primarily due to the effects of the COVID-19 pandemic.

ACADEMIC LEVELS OF INTERNATIONAL STUDENTS % change % change % change % change -12% -14% -64% -9% 200.000 Undergraduate Graduate Non-degree OPT ■ 2019/20 ■ 2020/21

Undergraduates made up **39%** of all international students in 2020/21.

### **U.S. STATES HOSTING INTERNATIONAL STUDENTS, 2020/21**



1 out of 3 international students studied at an institution in California, New York, or Texas

### LEADING PLACES OF ORIGIN OF INTERNATIONAL STUDENTS, 2020/21



Students from China and India accounted for **53%** of international students.

#### LEADING PLACES OF ORIGIN OF INTERNATIONAL STUDENTS, 2019/20 - 2020/21



### **NEW AND CONTINUING INTERNATIONAL STUDENTS\***



\*New international students enrolled for the first time at their U.S. higher education institution

145,528 international students studied at their U.S. university for the first time in 2020/21.

### SELECTED FIELDS OF STUDY FOR INTERNATIONAL STUDENTS, 2020/21



### 54% of international students pursued majors in STEM fields.

Source: The Open Doors Report on International Educational Exchange is a comprehensive information resource on international students and U.S. students studying abroad. It is sponsored by the U.S. Department of State with funding provided by the U.S. Government and is published by IIE. For more information, visit www.opendoorsdata.org.





DATA HIGHLIGHTS

# opendoors

# U.S. Study Abroad

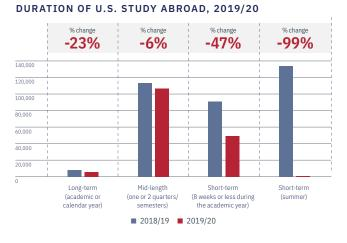
### **162,633** U.S. students

### studied abroad for academic credit in the 2019/20 academic year.

### U.S. STUDENTS STUDYING ABROAD, 1989/90-2019/20



In 2019/20, the total number of U.S. students who studied abroad **declined by 53%** from the prior academic year. This decrease was primarily due to the effects of the COVID-19 pandemic.



In previous years, short-term summer programs comprised **39%** of all study abroad programs. In summer 2020, only 1,300 students studied abroad for academic credit, a **99% decline**.

### U.S. STUDY ABROAD AND THE COVID-19 PANDEMIC



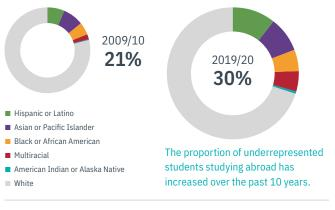
**867** institutions reported that more than **55,000** U.S. students who studied abroad in 2019/20 returned to the United States early due to the COVID-19 pandemic.

### LEADING DESTINATIONS OF U.S. STUDY ABROAD STUDENTS, 2019/20



### Europe hosted more than half of all U.S. students who studied abroad.

### RACE/ETHNICITY OF U.S. STUDENTS STUDYING ABROAD



### SELECTED FIELDS OF STUDY FOR U.S. STUDY ABROAD, 2019/20



### ONLINE GLOBAL LEARNING EXPERIENCES, 2019/20

**242** institutions reported that more than **10,000** students received academic credit for an online global learning experience.

43% 38% 31%

45% of institutions offered multiple online global learning experiences.

Source: The Open Doors Report on International Educational Exchange is a comprehensive information resource on international students and U.S. students studying abroad. It is sponsored by the U.S. Department of State with funding provided by the U.S. Government and is published by IIE. For more information, visit www.opendoorsdata.org.



