# Open Doors® International Scholars Findings 2019/20

Presented by:
Mirka Martel
Head of Research, Evaluation & Learning
Institute of International Education

February 11, 2021 opendoorsdata.org



### ieNetwork

IIE's Premier Global Membership Network of over 1,450 Institutions

- Centralized way to connect to IIE and have access to our numerous programs, resources and events.
- Institutional paid membership, runs on academic year calendar. Up to 8 designees can access all membership benefits.
- Benefits include:
  - ✓ Premium access to Open Doors data
  - Print & online publications
  - Member communications
  - ✓ Webinars and scholarship opportunities
  - Exclusive discounts

www.iie.org/IIENetwork | Membership@iie.org







# Open Doors® International Scholars Findings 2019/20

Presented by:
Mirka Martel
Head of Research, Evaluation & Learning
Institute of International Education

February 11, 2021 opendoorsdata.org



Open Doors is produced by the Institute of International Education with the support of the U.S. Department of State's Bureau of Educational and Cultural Affairs.



open**doors**®

#### International scholars overview



1,670 accredited U.S. higher education institutions that hosted international scholars



#### Who is Counted?

Individuals on nonimmigrant visas engaged in temporary academic activities and not enrolled as a student at a higher education institution



#### **What Timeframe?**

Institutions reported data from July 1, 2019 – June 30, 2020

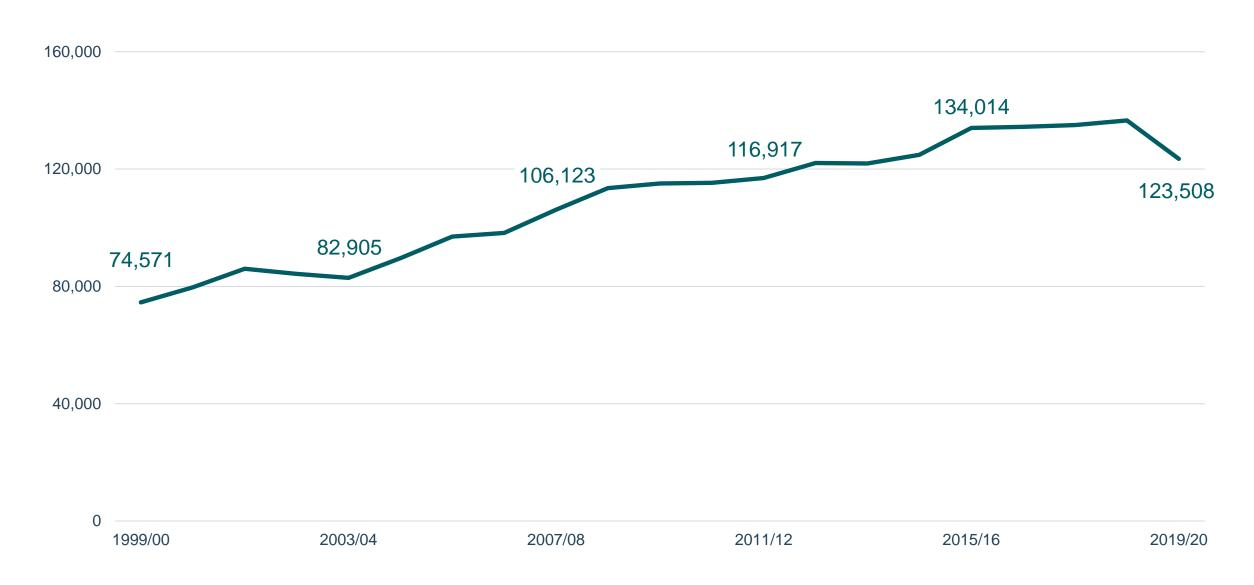


Does reflect scholars impacted by COVID-19



U.S. higher education institutions hosted **123,508** international scholars in 2019/20. The COVID-19 pandemic contributed to a **9.6 percent decrease** from the prior year.

#### International scholars in the United States



#### International scholars in the United States





#### COVID-19 resulted in international scholar cancellations and deferrals

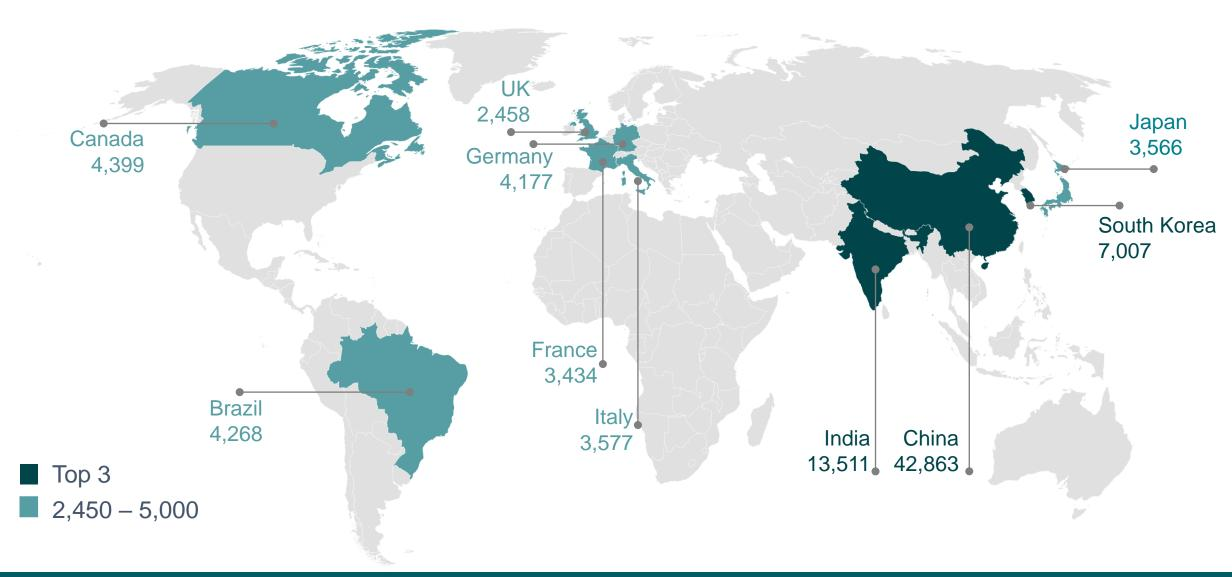


4,592 international scholars had planned to come to the United States but canceled their plans.

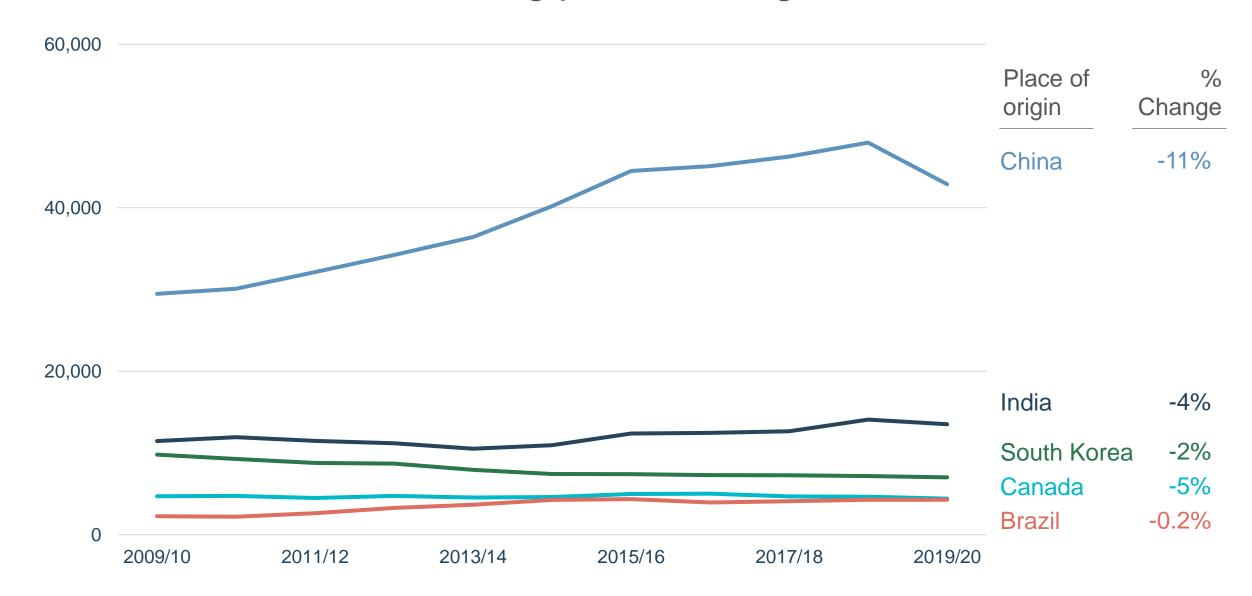


An additional 5,017 international scholars deferred their travel to a future date.

#### Leading places of origin for international scholars




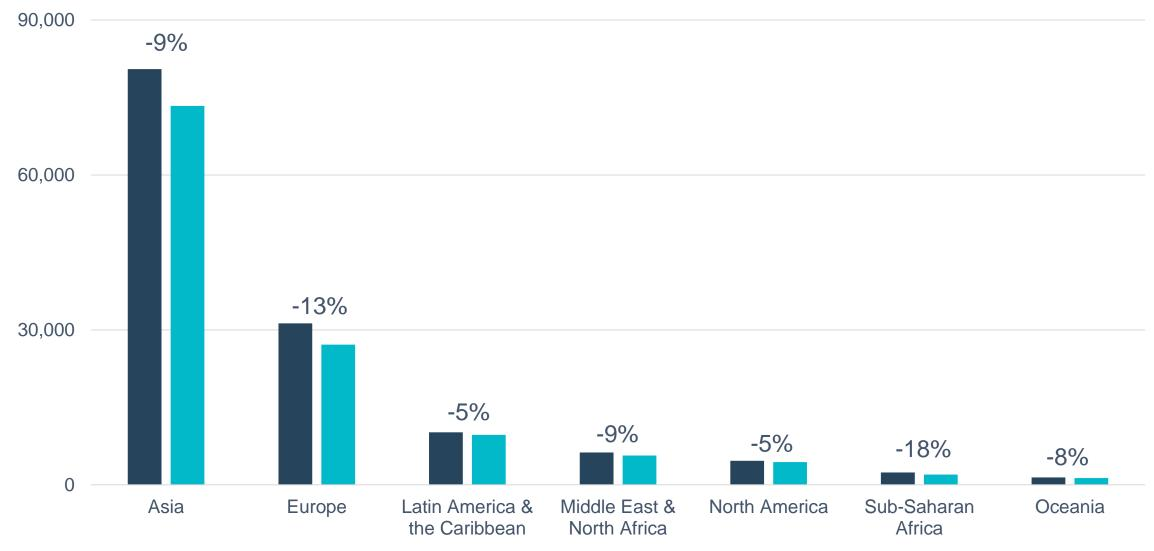
#### International scholars' leading places of origin trend



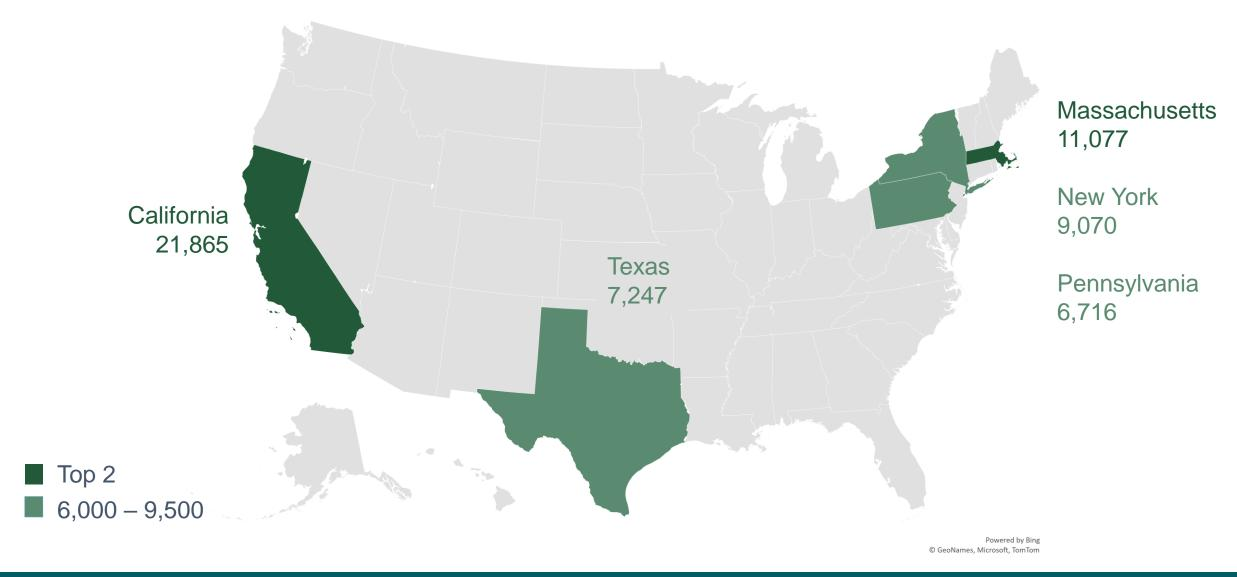


#### Change in international scholars by world region





#### International scholars in the United States

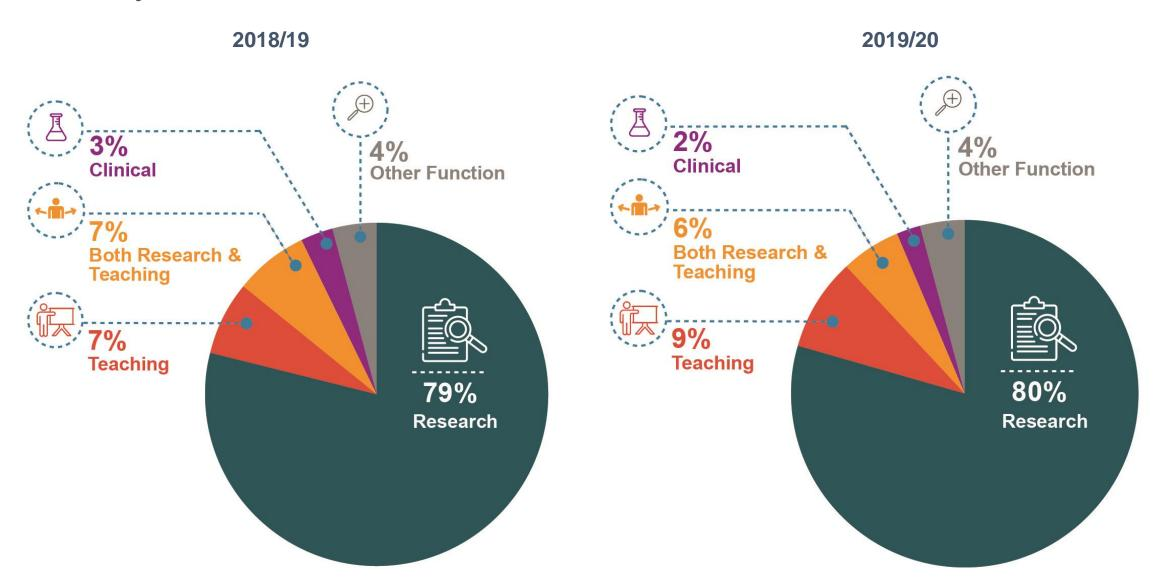


opendoors opendoorsdata.org



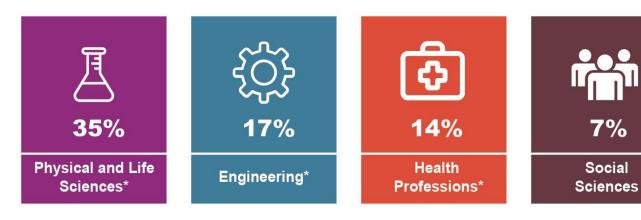
80% of international scholars pursued research

#### Primary function of international scholars





#### Top fields of specialization of international scholars

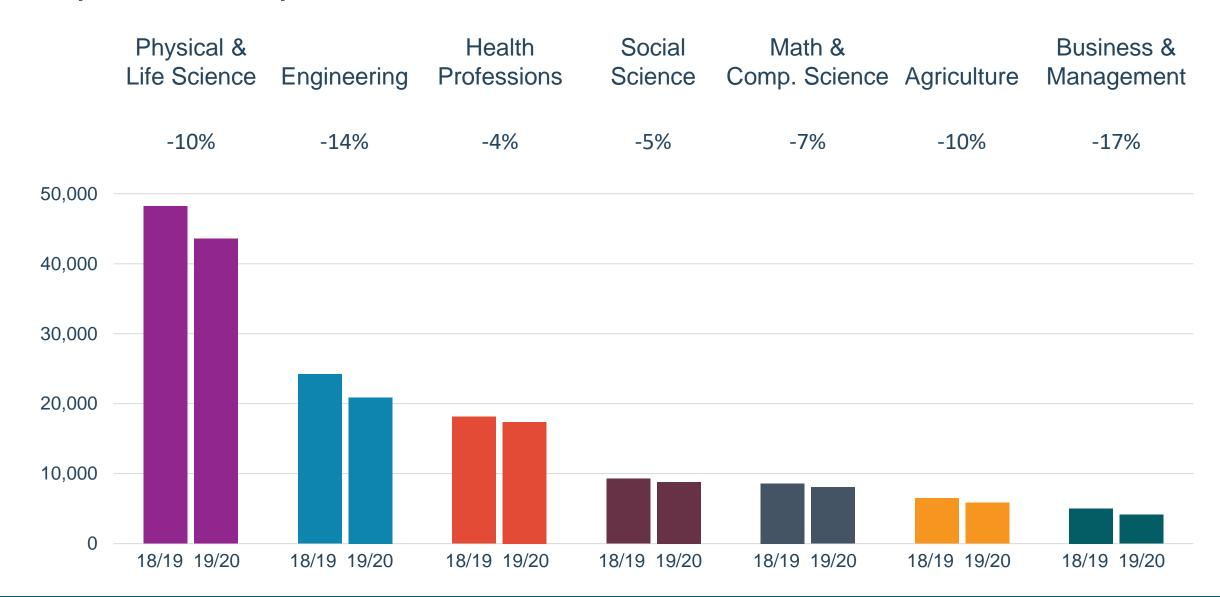




76% of international scholars specialized in STEM fields.

\*denotes STEM fields of specialization

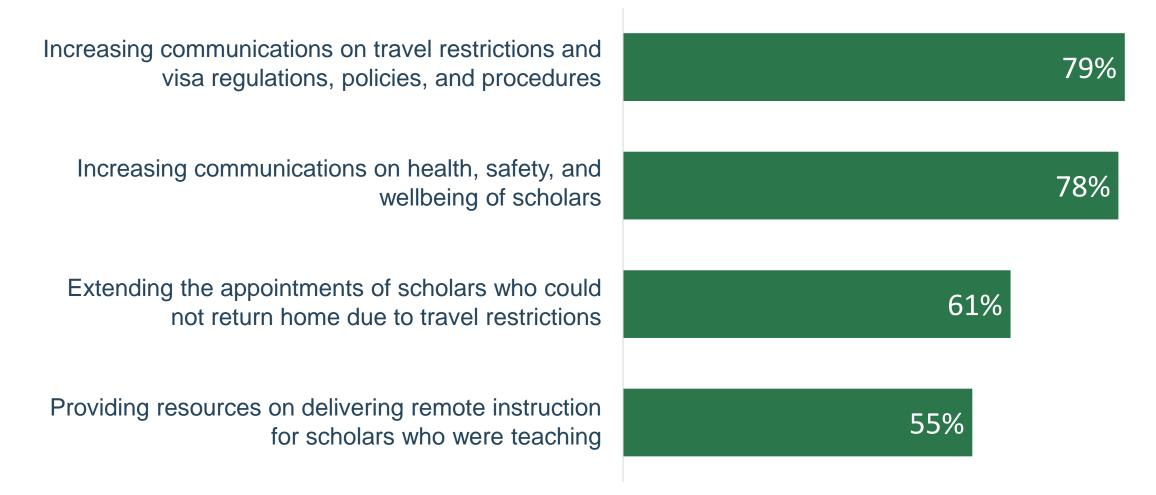
#### Top fields of specialization of international scholars





94% of U.S. institutions reported providing various supports to assist international scholars in the U.S. during the COVID-19 pandemic.

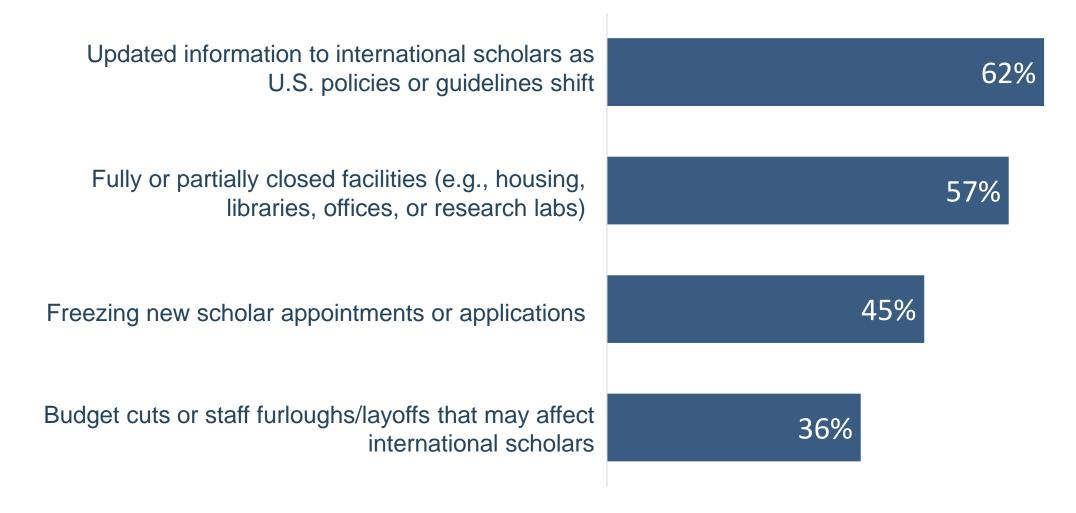
### Support U.S. institutions provided to international scholars amid COVID-19





95% of U.S. institutions noted multiple factors that will affect scholars coming to the United States in the future.

#### Institutional factors that will affect international scholars coming to the United States in the future



#### Open Doors Website



Explore *Open Doors* 2020 data on our new website!

opendoorsdata.org

#### Let's continue the conversation

Follow @ECAatState, @EducationUSA, @IIEGlobal, and @IIEResearch on Twitter Join the conversation by tagging your posts #OpenDoorsReport











Open Doors inquiries: opendoors@iie.org

Press inquiries: press@iie.org

Custom data requests: <a href="mailto:opendoorsdata.org/services/custom-analyses/">opendoorsdata.org/services/custom-analyses/</a>