opendoors

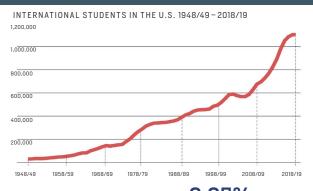
2019

A QUICK LOOK AT

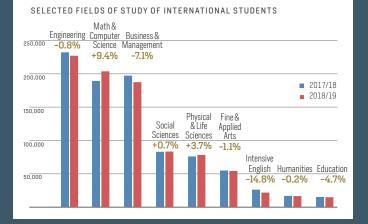
International Students in the U.S.

1,095,299 international students

were in the U.S. in 2018/19, including those in academic programs and Optional Practical Training (OPT).



In 2018/19 there was an **increase of 0.05%** over the prior year in the number of international students in the United States.



ACADEMIC LEVELS OF INTERNATIONAL STUDENTS 500,000 400.000 300,000 200.000 100.000 2014/15 2015/16 2016/17 2017/18 2018/19 Undergraduate OPT increased by **10%**, the fastest growing Graduate Optional Practical Training (OPT) academic level. Non-degree

Source: Open Doors: Report on International Educational Exchange is a comprehensive information resource on international students and U.S. students studying abroad. It is sponsored by the U.S. Department of State with funding provided by the U.S. Government and is published by IIE. For more information,visit www.iie.org/opendoors

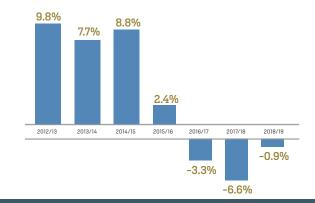
TOP TEN PLACES OF ORIGIN OF INTERNATIONAL STUDENTS

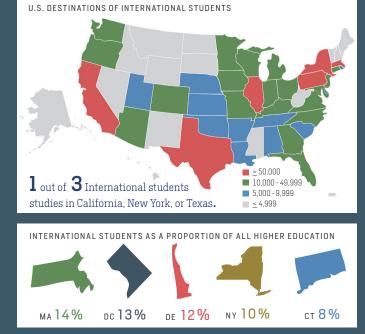


PRIMARY SOURCE OF FUNDING FOR INTERNATIONAL STUDENTS IN THE U.S.

international funding sources U.S. funding sources other sources













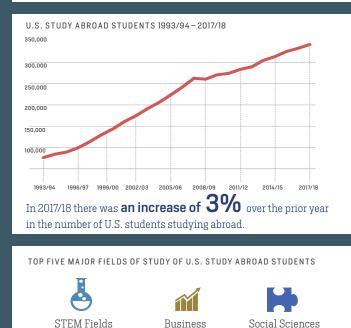
opendoors

A QUICK LOOK AT

U.S. Study Abroad Students

341,751 U.S. students

studied abroad for academic credit in 2017/18.



26% 21% Foreign Language & International Studies 7%

HOST REGIONS OF U.S. STUDY ABROAD STUDENTS



Europe hosts **over half** of U.S. study abroad students.

Source: Open Doors: Report on International Educational Exchange is a comprehensive information resource on international students and U.S. students studying abroad. It is sponsored by the U.S. Department of State with funding provided by the U.S. Government and is published by IIE. For more information,visit www.iie.org/opendoors.

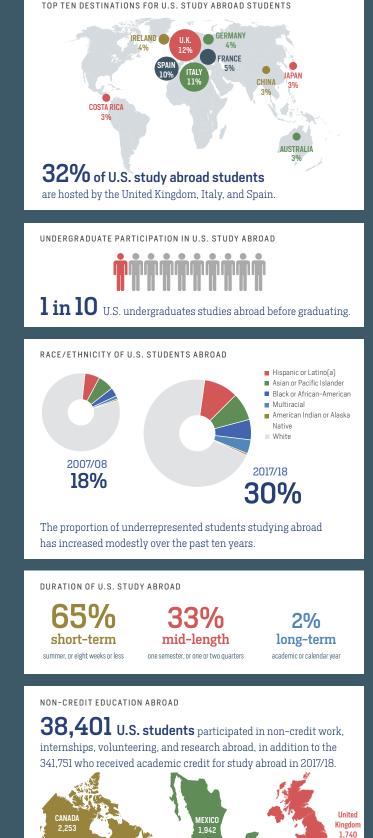
17%

Fine &

Applied Arts

7%

TOP TEN DESTINATIONS FOR U.S. STUDY ABROAD STUDENTS



Canada, Mexico and United Kingdom are the top 3 hosts of U.S. non-credit education abroad



